



Disclaimer



This document may contain forward-looking statements within the meaning of safe-harbor. Actual results could differ materially from projections, estimations or expectations. These may involve risks and uncertainties, and may cause actual results and development to differ substantially from those expressed or implied in the statements. The company does not guarantee that any action, which may have been taken in reliance of this document will bring specific results as expected.



TELKOM in Brief

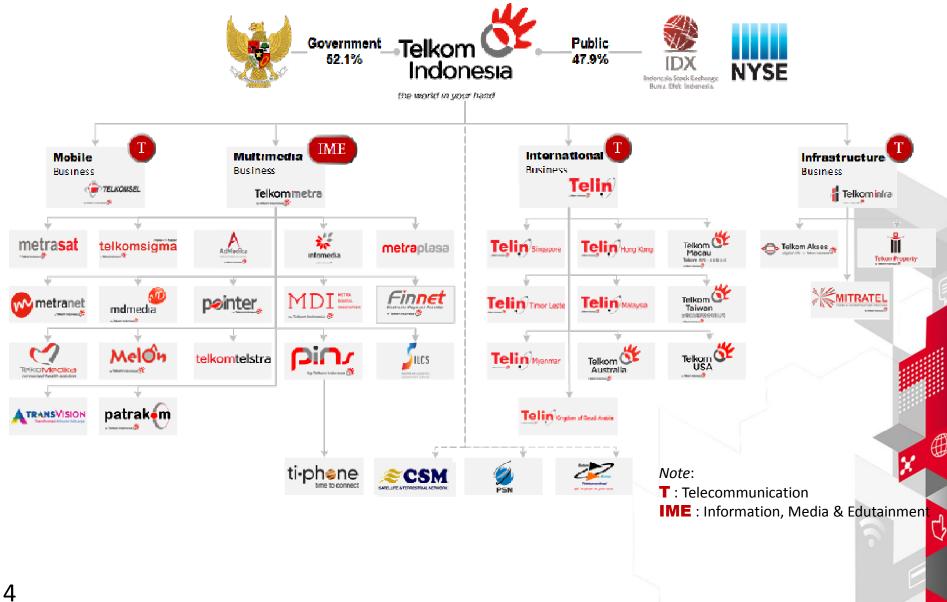
1Q17 Financial & Operational Results

Company Guidance 2017



Telkom and Subsidiaries

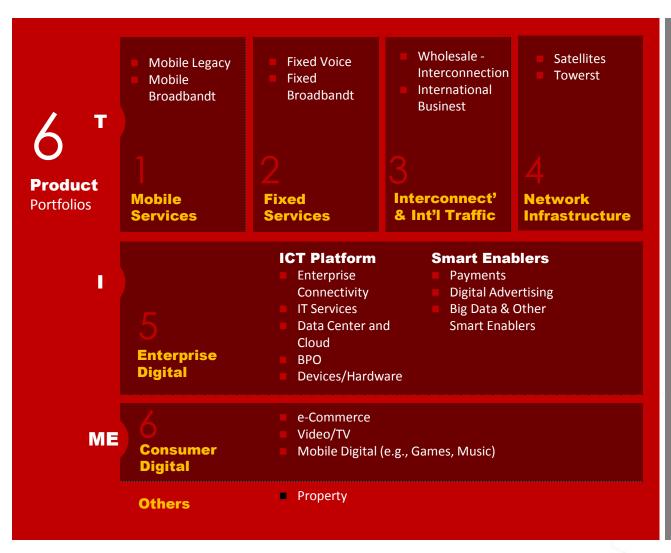




Telkom Group Portfolios



6 product portfolios with 5 Customer Facing Units (CFU)





Share Ownership



Government 52.1%

Public 47.9%

Treasury Stock1.7 Bn shares

Total Shares

100,799,996,400 shares

Market Capitalization

Rp445.5 Tn (USD32.8 Bn)*



Telkom Indonesia is listed at Indonesia Stock Exchange (*Bloomberg: TLKM IJ*) and New York Stock Exchange (*TLK US*)





Board of Directors



Telkom



PRESIDENT DIRECTOR
ALEX J. SINAGA



Director of Finance HARRY M. ZEN



Director of HCM HERDI R. HARMAN



Director of WINSABDUS SOMAD ARIEF



Director of EBIS
DIAN RACHMAWAN



Director of Consumer MAS'UD KHAMID



Director of NITSZULHEFI ABIDIN



Director of DSPDAVID BANGUN

Telkomsel



CEO Telkomsel RIRIEK ADRIANSYAH



Director HERI SUPRIADI



Director EDWARD YING SIEW HENG



DirectorALISTAIR D JOHNSTON



Director SUKARDI SILALAHI



Director
PRIYANTONO RUDITO



DirectorMONTGOMERY HONG



TELKOM Introduction

1Q17 Financial & Operational Results

Company Guidance 2017



1Q17 Performance Highlights



Telkom Indonesia delivered remarkable results in 1Q17, posting triple double-digit growth in **Revenue**, **EBITDA**, and **Net Income** of **12.6%**, **14.7%**, and **45.8%** YoY respectively.

Data, Internet & IT Services sharply increased by **25.4%** YoY. The segment contributed **41.6%** to total revenue.

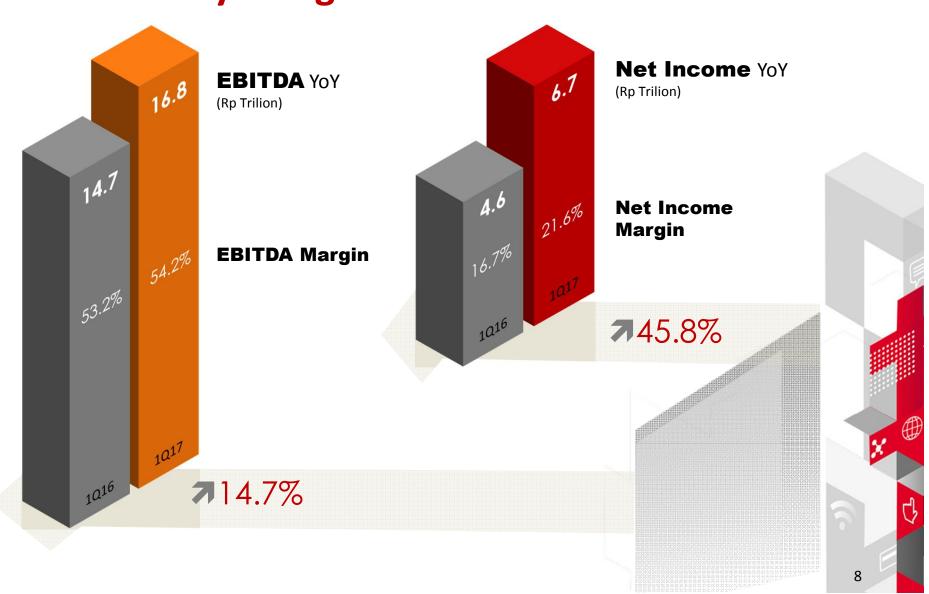
Telkomsel recorded another triple double-digit with **Revenue** grew by **10.4%**, **EBITDA 13.0%**, and **Net Income 17.8%** respectively.

Telkomsel installed **7,060** new BTSs, all of which are 3G/4G BTSs to enhance mobile broadband experience.



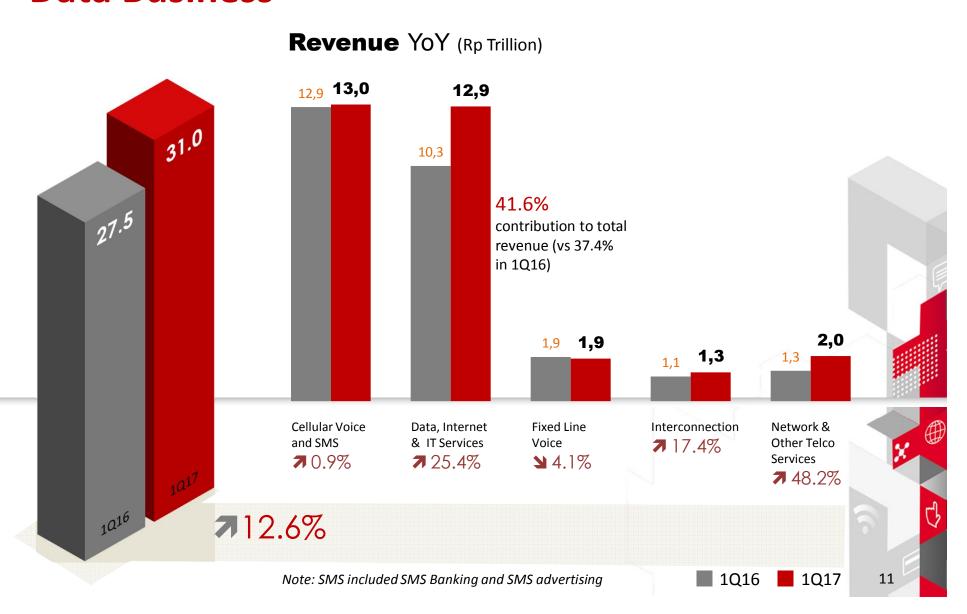
Strong EBITDA & Net Income Growth with Healthy Margins





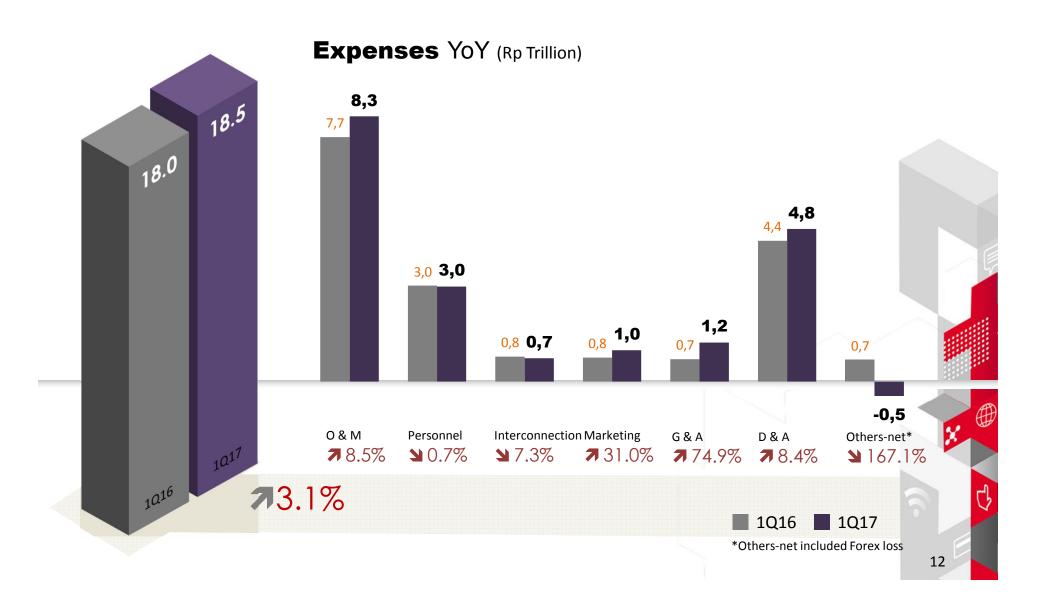
Strong Revenue Growth, Driven by Data Business





Relatively Low Growth in Expenses



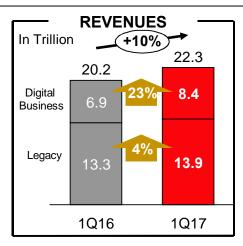


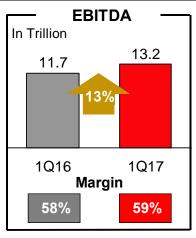
Telkomsel: Performance Highlights

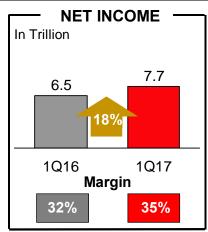


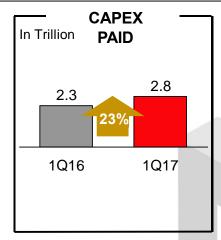
Maintained Strong Performance Momentum during 1Q17

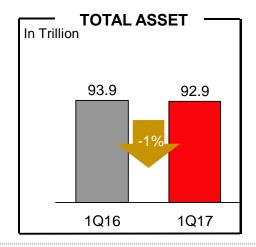
YEAR-ON-YEAR ACHIEVEMENT

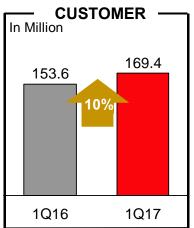


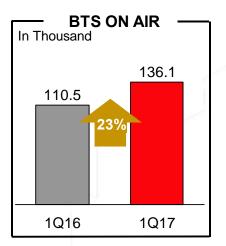








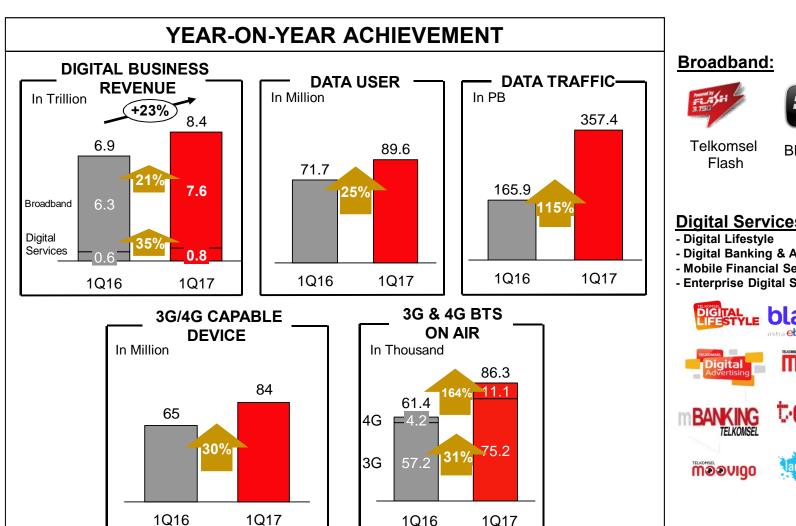




Telkomsel: Performance Highlights



Continued to Focus on Digital Business



1Q16



BlackBerry

Digital Services:

- Digital Banking & Advertising
- Mobile Financial Services
- Enterprise Digital Services









Excellent Operational Results



Telkomsel Operational

- 3G/4G-capable device users: 83.8 mn (+29.9% YoY). 22 Mn has enjoyed 4G.
- Mobile data payload jumped 115.5%
 YoY to 366.0 TB.
- Added 7,060 new BTSs (all are 3G/4G).
 Total BTS 136K (63% 3G/4G).
- 4G LTE Service: 239 cities across Indonesia, 11,130 BTS
- Total customers: 169.4 mn, increased 10.3% YoY.

TELKOM Operational

- IndiHome subs reached 1.78 Mn increased 31.7% YoY
- More content, added HOOQ video streaming platform.
- ARPU in 1Q17 Rp350K (vs Rp341K in 4Q16)
- Pursuing new revenue stream from advertising
- Fixed broadband users (incl. non-IndiHome)
 increased 4.8% YoY to 4.4 Mn



Satellite



ed on 15

After successfully launched on 15
February 2017, **Telkom 3S Satellite was officially operated**. The satellite is
managed by Telkom Satellite Main
Control Station in Cibinong
Indonesia starting 17 April 2017.

Telkom-4 Satellite is planned to be **launched in 3Q18.**

It will carry 48 C-Band and 12 extended C-Band transponders and cover Southeast Asia and South Asia region.

Currently, the progress of this project is around 53%.

Recent Development



70% Dividend Payout

AGMS on April 21, 2017 approved total 70% of dividend payout, consists of 60% cash dividend or Rp11,611,211,188,567.60 (inclusive of interim dividend) and 10% special dividend or Rp1,935,200,213,724.32, represents total dividend per share of Rp136.7465.

Payment date is on 26 May 2017.

Page and the second of Rp136.7465.

Payment date is on 26 May 2017.

Page and the second of Rp136.7465.

Payment date is on 26 May 2017.

Page and the second of Rp136.7465.

Payment date is on 26 May 2017.

Page and the second of Rp136.7465.

Payment date is on 26 May 2017.

Page and the second of Rp136.7465.

Payment date is on 26 May 2017.

Page and the second of Rp136.7465.

Payment date is on 26 May 2017.

Page and the second of Rp136.7465.

Payment date is on 26 May 2017.

Page and the second of Rp136.7465.

Payment date is on 26 May 2017.

Page and the second of Rp136.7465.

Payment date is on 26 May 2017.

Page and the second of Rp136.7465.

Payment date is on 26 May 2017.

Page and the second of Rp136.7465.

Page and the second of Rp13

Recent Development



Change in Board of Directors and Board of Commissioners

AGMS on April 21, 2017 approved new composition of BoD & BoC:

Board of Directors

President Director	: Alex J. Sinaga
Director of Finance	: Harry M. Zen
Director of Consumers Service	: Mas'ud Khamid
Director of Human Capital Management	: Herdy R. Harman
Director of Network & IT Solution	: Zulhelfi Abidin
Director of Digital & Strategic Portfolio	: David Bangun
Director of Wholesale & International Service	: Abdus Somad Arie
Director of Enterprise & Business Service	: Dian Rachmawan

Board of Commisioners

President Commissioner	: Hendri Saparini
Commissioner	: Hadiyanto
Commissioner	: Devy W. Suradji
Commissioner	: Rinaldi Firmansyah
Independent Commissioner	: Dolfie Othniel Fredric Palit
Independent Commissioner	: Margiyono Darsasumarja
Independent Commissioner	: Pamiyati Pamela Johanna Waluyo
Independent Commissioner	: Cahyana Ahmadjayadi



TELKOM in Introduction

1Q17 Operational & Financial Results

Company Guidance 2017



2017 Guidance



Revenue Growth

To grow better than industry.
Telco industry is expected to grow at 8% to 9% in 2017.

EBITDA & Net Income Margins

To slightly decline as Telkom is shifting towards digital telco company with higher proportion of revenue from digital business and lower revenue portion from legacy (voice and SMS services)

CAPEX

Around 23%-25% of revenue with focus on broadband infrastructures, both mobile and fixed line

MAIN PROGRAM

Telkomsel

Leading Mobile Digital Business

Indonesia Digital Network

Drive Digital Home & Enterprise

International Expansion

Smart International Business Growth